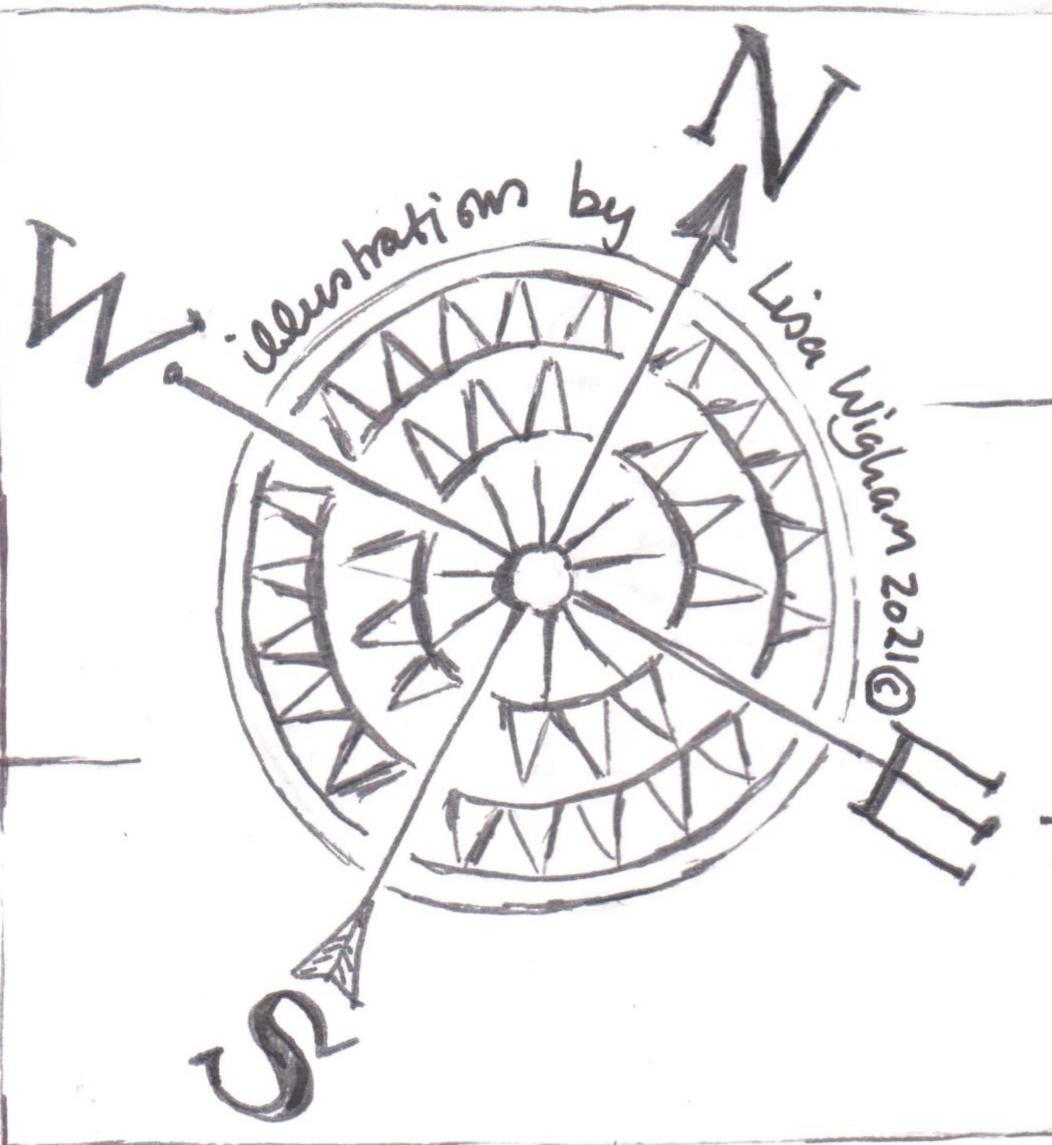

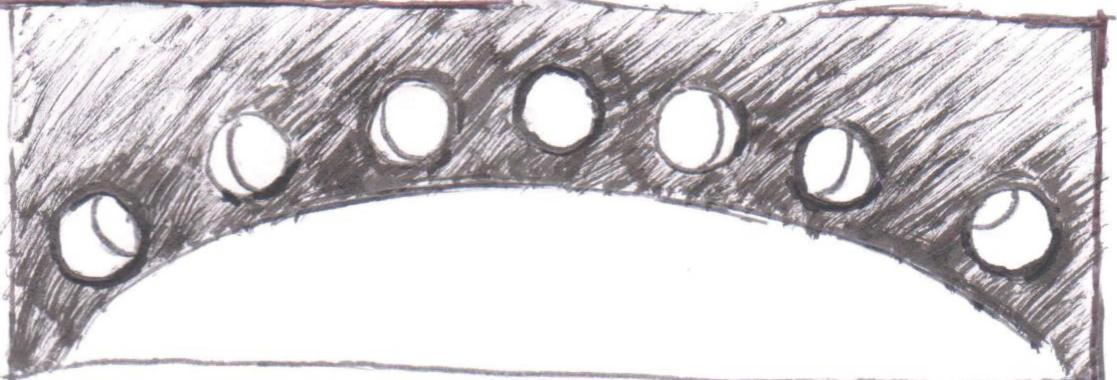
SCIENCE AND DISCOVERY SCHOOL BADGE

MAKE YOUR OWN COMPASS

A COMPASS IS ESSENTIAL FOR ANY SEAFARING JOURNEY ALONG WITH KNOWLEDGE OF THE SEATIDES







SEA TIDES ARE CALCULATED

BY LOOKING AT THE MOON + STARS

Did you know The Mount was built

as an observatory for this in 1886?

YOUR ACTIVITY:

- 1. Check your local tide times.
- 2. Visit the beach at low tide.
- 3. Collect natural forms like shells, pebbles, driftwood and seaweed.
- 4. Use these to create a sculpture of a compass in the sand.
- 5. Look to the sun to add north, south, east and west.
- 6. Do not take home collected natural forms (only remove plastic rubbish)
- 7. Leave your sculpture on the beach for others to enjoy!

Watch my Beach School video for more ideas on making a sculpture at: www.wyre.gov.uk/mountactivityplan

WYTE HERITAGE FUND